### Global Impact Bond Landscape Monthly Snapshot: October 2020



### New Total: 198 Impact Bonds Worldwide

There are new additions to our dataset:

- Skill Mill Young Offenders- UK (INDIGO-POJ-0195)
- Pyramid Project UK (INDIGO-POJ-0194)
- Reseau Ecohabitat France (INDIGO-POJ-0191)
- In their hands Kenya (INDIGO-POJ-0197)
- Chances UK (INDIGO-POJ-0198)
- Gloucestershire Positive Behaviour Support UK (INDIGO-POJ-0199)
- Norfolk SIB for Carers UK (INDIGO-POJ-0200)
- DN2 Children's Service Social Impact Bond UK (INDIGO-POJ-0201)

Capital Raised: > USD 446 million

Median: USD 1,285,186

- Calculations are based on the variable "Total Investment Commitment - Exact Amount in USD".
- This figure is based on available data from 160 projects.

International Network for Data on Impact and Government Outcomes

Source: GO Lab INDIGO Impact Bond Dataset V2, 12th October 2020

### Global Impact Bond Landscape Monthly Snapshot: October 2020



- Service users: > 841,133
- Median: 423 service users

29 cases have data on actual number of service users, 139 cases have data on target number of service users and 30 cases do not have data on service users.

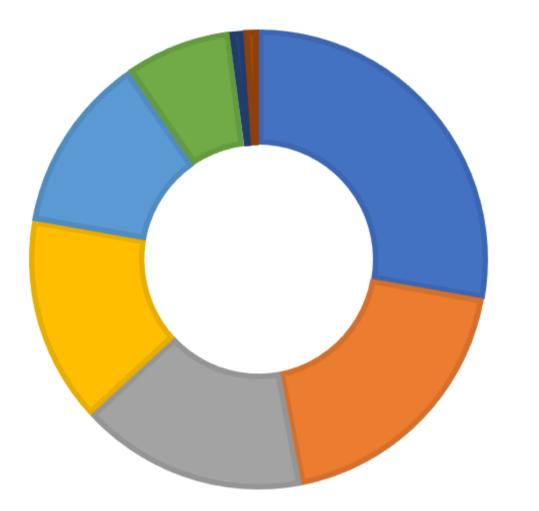
- Completed: 39 IBs
- In implementation: 159 IBs
- Average service delivery duration:
  49.6 months (4.1 years)
  - This figure is based on available data from 195 projects

Network for Data on Impact and Government Outcomes

Source: GO Lab INDIGO Impact Bond Dataset V2, 12<sup>th</sup> October 2020 https://golab.bsg.ox.ac.uk/knowledge-bank/indigo-data-and-visualisation/impact-bond-dataset-v2/

### Global Impact Bonds by Policy Area



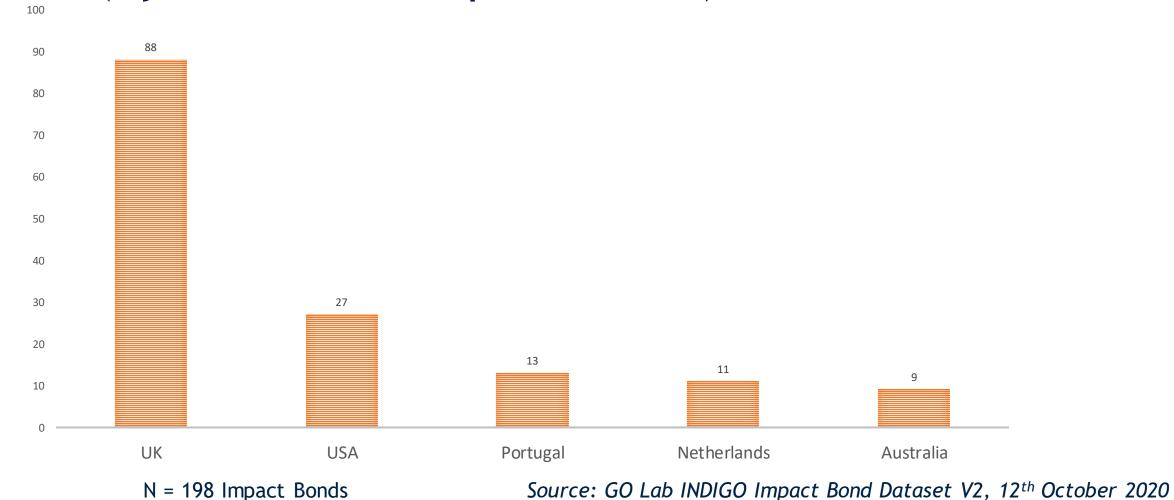


- Employment and training (55)
- Child and family welfare (38)
- Homelessness (32)
- Health and wellbeing (29)
- Education and early years (25)
- Criminal justice (15)
- Agriculture and environment (2)
- Poverty reduction (2)

N = 198 Impact Bonds

# Leading Impact Bond Countries (by number of Impact Bonds)







# Impact Bond Landscape in the UK Monthly Snapshot: October 2020

#### New UK Total: 88 Impact Bonds

There are new additions to the UK landscape:

- Skill Mill Young Offenders (INDIGO-POJ-0195)
- Pyramid Project (INDIGO-POJ-0194)
- Chances UK (INDIGO-POJ-0198)
- Gloucestershire Positive Behaviour Support UK (INDIGO-POJ-0199)
- Norfolk SIB for Carers UK (INDIGO-POJ-0200)
- DN2 Children's Service Social Impact Bond UK (INDIGO-POJ-0201)

## Capital raised: > £ 58.8 million Median: £ 725,000

- Calculations are based on the variable "Total Investment Commitment - Exact amount in relevant currency".
- This figure is based on available data from 65 projects.

International Network for Data on Impact and Government Outcomes

Source: GO Lab INDIGO Impact Bond Dataset V2, 12<sup>th</sup> October 2020





• Service users: 100,845 +

Median: 402 service users

21 cases reported data on actual number of engaged service users, 56 cases reported data of target number of engaged service users and 11 cases did not report data on service users.

- Completed: 29 SIBs
- In implementation: 59 SIBs
- Average duration:52.1 months (4.3 years)
  - This figure is based on available data from 87 projects

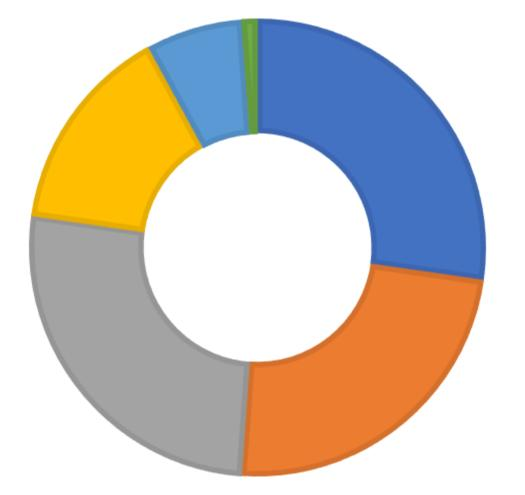
Network for Data on Impact and Government Outcomes

Source: GO Lab INDIGO Impact Bond Dataset V2, 12th October 2020

https://golab.bsg.ox.ac.uk/knowledge-bank/indigo-data-and-visualisation/impact-bond-dataset-v2/

### UK Impact Bonds by Policy Area





■ Employment and training (24)

- Child and family welfare (21)
- Homelessness (23)
- Health and wellbeing (13)
- Education and early years (6)
- Criminal justice (1)
- Agriculture and environment (0)
- Poverty reduction (0)

#### **Notes**



- All figures are compiled following a transition to the <u>INDIGO</u> database system. Please read our new <u>Dictionary of Data Definitions</u>, have a look at the open source code on our <u>GitHub site</u> and/or leave us feedback here.
- Service users: The number of service users is a combination of two values. Completed projects have data on the actual number of service users and ongoing projects have data on target number of service users. If we have data on actual numbers, we will use them. If the project only has data for targets, we will use target numbers. This calculation is based on the variables "Service and beneficiaries Targeted number of unique service users or beneficiaries" and "Service and beneficiaries Actual number of unique service users or beneficiaries". In future we propose to report on these figures separately.
- Capital Raised: The final figure of Capital Raised is based on the variables "Total Investment Commitment Exact Amount in USD" (for the global landscape) and "Total Investment Commitment Exact Amount in relevant currency" (for the UK landscape). This figure is calculated using only data that are publicly available.